### For Low Pressure (Air)

## **Line Cupla**

200T Type, 200L Type, 200S Type

Simple design air line coupling on manifold








## **Enables several air lines to be taken simultaneously from one supply line!**

- Just push in the plug into socket for simple and secure connection.
- Multiple outlets are available from single air supply source.
- Choose from the 2-outlet type (Model 200T), the 5-outlet straight type (Model 200L) and the 5-outlet star type (Model 200S) to suit your application.







Specifications								
Body material	Body : Aluminum, Cupla : Steel (Chrome-plated)							
Size		Inlet	let   200T Type : 20PM   200L Type / 200S Type : 400PM					
		Outlet	t   200T Type : 200-20SM   200L Type / 200S Type : 200-20SM, 4			: 200-20SM, 40SM		
Working pressure	MPa	1.5						
	kgf/cm <sup>2</sup>	15						
	bar	15						
	PSI	218						
Seal material Working temperature range		Seal m	naterial	Mark		Working temperature range	Remarks	
		Nitrile	rubber	NBR (SG	i)	-20°C to +60°C	Standard materia	

<sup>•</sup> The products come with dustproof caps.

# Fluid must run from the inlet port to the outlet ports.

#### Interchangeabilit

Can be connected with plugs for Hi Cupla Models 10, 17, 20, 30 and 40. Interchangeable with each corresponding Hi Cupla Series models.

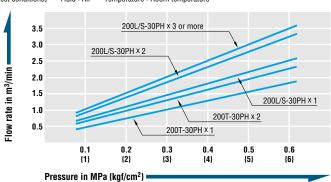
Min. Cross-Sectional Area			
Model	200T type, 200L type, 200S type		
Min. cross-sectional area	19		

#### **Suitability for Vacuur**

Not suitable for vacuum application in either connected or disconnected condition.



[Test conditions] •Fluid : Air •Temperature : Room temperature

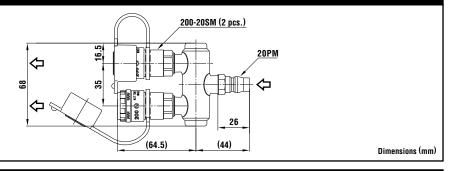


Models and Dimensions was : WAF : WAF stands for width across flats.

#### Socket 200T type (For two outlets)

Mass: 272 g

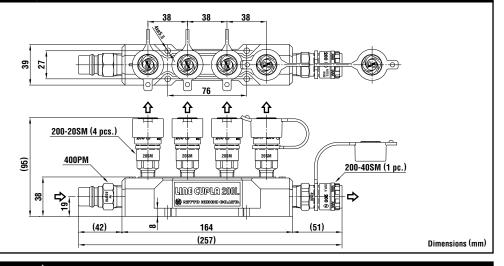
- Fluid must run in the direction of the arrow.
- The product comes with dust caps.



#### Socket 200L type (For five outlets, in line type)

Mass : 890 g

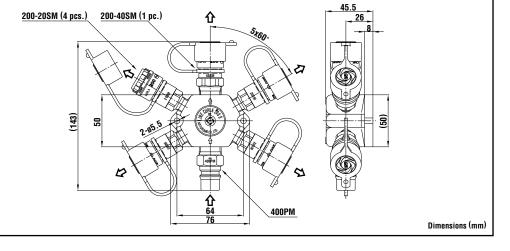
- Fluid must run in the direction of the arrow.
- The product comes with dust caps.
- Accessory : 400SH



#### Socket 200S type (For five outlets, star type)

Mass: 769 g

- Fluid must run in the direction of the arrow.
- The product comes with dust caps.
- Accessory : 400SH



#### **Application Example**







#### Optional Items: Pressure Gauge and Drain Valve

"Pressure Gauge" and "Drain Cock" are available as optional items to be mounted on Line Cupla 200.

Pressure Gauge

Drain Cock

Appearance subject to change for improvement without notice.